

Concentrating on audio since 1988

DSP406II Wall Mount Speaker



Features

- Sounds clear and sonorousness;
- Top wire adopts integrated design, elegant clever and beautiful;
- Enclosure made of high quality fiberboard and birch cold-press leather manufacturing, eliminate resonant sound box, suitable for indoor;
- ➤ Input voltage 70V-100V, adapt different public broadcast line

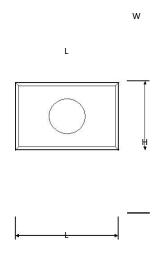
Specification

Speaker unit	4.5"×1
Power rating	10W
Voltage	70V/100V
Sensitivity (1m,1W)	91±2dB
Max. SPL(1m)	99±2dB
Effective Freq. Range	80Hz-18kHz
Product size(L×W×H)	302×115×205mm
Product weight	2.25kg



Concentrating on audio since 1988

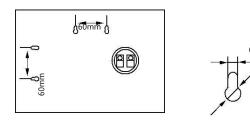
Installation



The unit: mm

size _{Model}	Length	Width	Height
DSP406 II	302	115	205

Installation The unit: mm



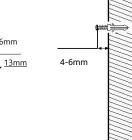
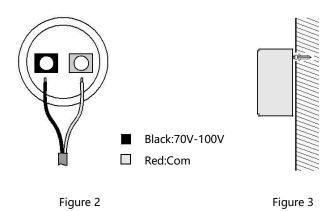


Figure 1



Concentrating on audio since 1988



- ① Fit two Ø4mm nail on wall where it is needed to install a speaker system as shown above;
- ② Connect audio broadcasting wire to the terminals according to the table below.

Power	Line Voltage		
Terminals		70V	100V
Red-	-Black	5W	10W

③ Position the speaker, then adjust the direction of it and examine whether it is steady.